Basic ejectors Series VEBL

Basic ejectors in technopolymer without moving parts, based on the Venturi principle.

Different sizes available, with internal nozzle from 0,5 to 2,5 mm and with suction rate from 8 to 207 l/min.



- » No moving parts for long life and low maintenance
- » Reduced weight
- » Rapid generation of vacuum
- » Easy installation, on proper support too
- » Optimized dimensions

Basic ejectors Series VEBL are universal type ejectors made in technopolymer suitable for most industrial applications such as:

- Industrial robotics in most sectors
- Wood industry
- Packaging industry
- Food industry

GENERAL DATA

Description Basic ejector

Materials

- body in technopolymer
- silencier in technopolymer - internal nozzle in brass

CODING EXAMPLE

10H VE **T2** BL

VE

SERIES: VE = Vacuum ejector

BL

VERSION: BL = basic light

10H

NOZZLE DIAMETER:

NOZZLE DIAM 05H = 0,5 mm 07H = 0,7 mm 10H = 1 mm 15H = 1,5 mm 20H = 2 mm 25H = 2,5 mm

T2

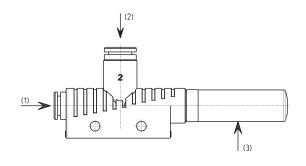
TYPE OF CONNECTION (ON SUPPLY SIDE): T1 = plier - tube Ø4 T2 = plier - tube Ø6 T3 = plier - tube Ø8

TECHNICAL DATA

- 1 = Compressed air inlet
- 2 = Vacuum inlet
- 3 = Exhaust



Usable fluids: compressed air, olied and not, according to ISO 8573-1:2001 class 7-4-4

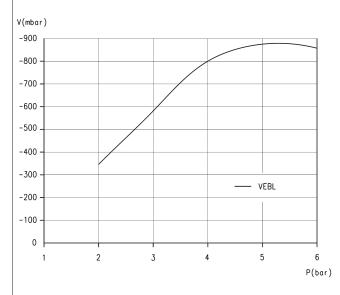


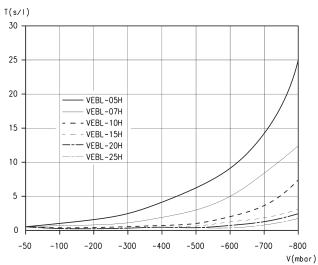
TECHNICAL DATA												
Mod.	Ø nozzle (mm)	Obtainable relative pressure (mbar)	Vacuum flow (l/ min)	Air consumption (I/min)	Operating pressure (bar)	Optimum operating pressure (bar)	Operating temperature (bar)	Weight (kg)	Noise level gripped [dB(A)]	Noise level free [dB(A)]	Suggested internal Ø for tubes [mm] up to 2m	Max n° of ejectors for one support
VEBL-05H-T1	0,5	-840	8	13,5	36	4,5	060	0,0075	53	58	2/2	11
VEBL-07H-T1	0,7	-850	16	22	36	4,5	060	0,0075	59	65	2/2	11
VEBL-10H-T2	1	-850	38	48	36	4,5	060	0,022	59	65	4/6	7
VEBL-15H-T2	1,5	-850	71	105	36	4,5	060	0,022	65	72	4/6	7
VEBL-20H-T3	2	-850	127	197	36	4,5	060	0,050	68	77	6/8	5
VEBL-25H-T3	2,5	-850	215	311	36	4,5	060	0,050	70	78	6/8	5

5

VACUUM

Diagrams VEBL





LEGEND:

V = Vacuum values

P = Working pressure

Note: vacuum reachable with different supply pressures

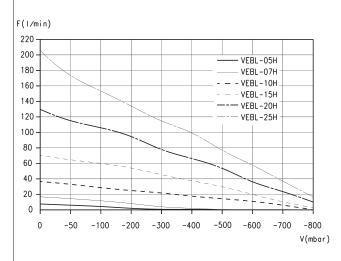
LEGEND:

T = Evacuation time

V = Vacuum values

Note: evacuation time for different vacuum values

Diagrams VEBL



LEGEND:

F = Suction rate

V = Vacuum values

Note: Suction rate with different vacuum values

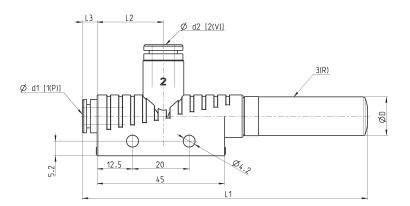
CAMOZZI

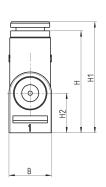






- [P] = Pressure [V] = Vacuum [R] = Exhaust





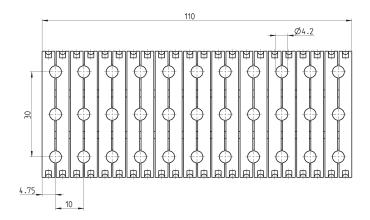
DIMENSIONS										
Mod.	В	d1	d2	D	Н	H1	H2	L1	L2	L3
VEBL-05H-T1	10	4	4	9	26	28	12	71	18	2
VEBL-07H-T1	10	4	4	9	26	28	12	71	18	2
VEBL-10H-T2	15	6	8	14	34	40	14	97	22	5,5
VEBL-15H-T2	15	6	8	14	34	40	14	97	22	5,5
VEBL-20H-T3	20	8	10	20	39	45,5	17	168	24,5	5,5
VEBL-25H-T3	20	8	10	20	39	45,5	17	168	24,5	5,5





Accessories VEBL-ST





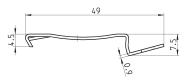
Mod.

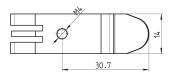
VEBL-ST



Accessories VEBL-PCF







Mod.

VEBL-PCF